

### Social Network Modeling and Simulation of Integrated Resilient Command and Control (C2) in Contested Cyber Environments



Prime Award: FA8750-08-2-0020 Sub-Award: E2016762 Michael J. Lanham Geoffrey P. Morgan Kathleen M. Carley





institute for SOFTWARE

MURI: FA9550-05-01-0388



### **Carnegie Mellon**

Center for Computational Analysis of Social and Organizational Systems http://www.casos.cs.cmu.edu/



# Outline

- Problem Statement
- An Approach
  - DoD Background
  - Research Environment
  - Planning Phases
  - Scenarios of Interest
- Model Development
- Assessing Resilience
- Network Analytics
- Diffusion Simulation & Analysis
- Future Work





# **Problem Statement**

- General: How do leaders assess the inter- and intraorganizational resilience of their organization's operations in a contested cyber environment?
- Specific: How does USAF leadership assure itself and its field commanders that its Air Operations Centers can continue to accomplish their missions in contested cyber environments?





# An approach to solution(s)

- "What if" system for assessing the impact(s) of different types of cyber attacks on integrated C2 & identifying mitigation strategies
  - Contested cyber environment Multiple types of attacks
  - Integrated C2 Alternative organizational structures
    - Doctrine based
    - Human + IT
- Why simulate? Why not inter- and intra-organizational war games, exercises and rehearsals?
  - Expense
    - Must expose broad sets of stakeholders to gauge broad impacts
    - Segregated training environments
  - Training Distractor
  - Extrapolation of lack-of-impact everyday cyber "effects" to longduration/time-critical impacts
  - Other ideas?





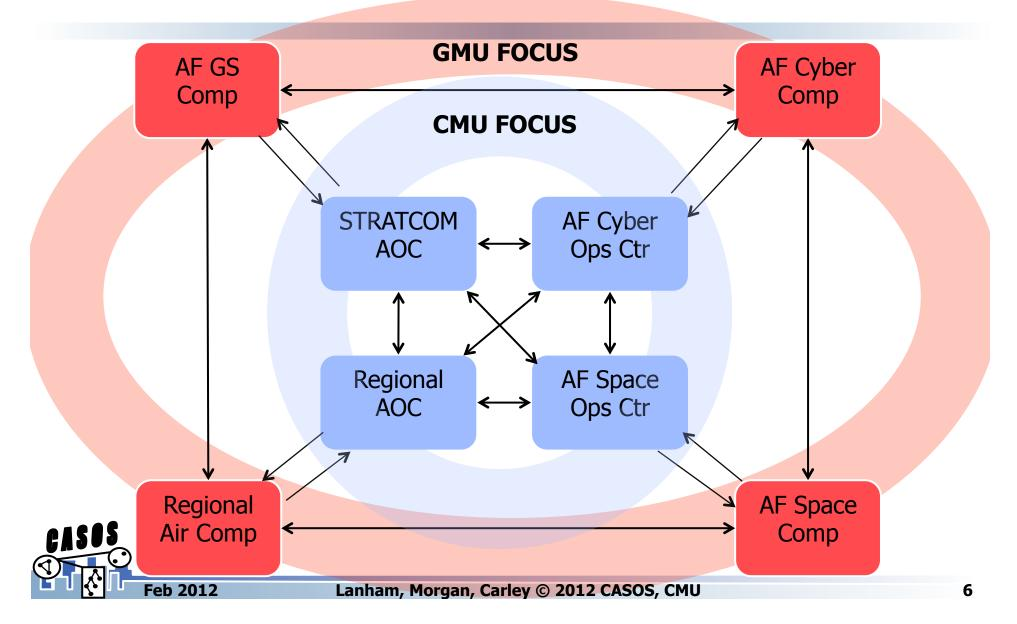
# **Research Enviroment**

- Overall Scenario: four (4) Combatant Commands collaborating on a set of interconnected plans implementing strategic guidance
  - Sub-implementation was at HQs level with colored Petri Nets
  - Sub-implementation was at high-level IT abstraction implemented at packet-level granularity
  - Sub-implementation was with four (4) USAF Air Operations Centers that have to transform "strategic" guidance and plans into orders that set "tactical" efforts in motion
- Model creation via network extraction from USAF Doctrine/texts
- Network analytics using CMU's ORA
  - People (and role and groups)
  - IT systems
- Initial dynamic network immediate impact also via ORA for two types of cyber effects: integrity and availability
- More robust dynamic network assessment through agent-based modeling using CMU's *Construct* for same cyber effects: integrity and availability





# **Research Enviroment**





# **Scenarios of Interest**

- For all scenarios
  - The AOC is engaged in planning
    - Critical to getting an integrated COA
  - Joint Planning Group (JPG) has received a mission order (the OPORD) task is to distribute that mission order to others within the AOC and gain their input, plan how to meet the intent of the OPORD
- Network Structures
  - Uncontested Cyber Environment "Normal"
    - Doctrine documents to define agent structure.
    - Doctrine documents and SMEs to define available IT and human to IT links
    - 5 Communication networks SIPR, NIPR, VoIP, JWICS and sneaker (face-toface)
  - Contested Cyber Environments "Under Attack"
    - The network is changed by a cyber attack.
    - Multiple cyber attack scenarios are considered (e.g. DNS availability, Integrity Attacks, single AOC, multiple AOCs, single IT systems, multiple IT systems)
- Environment Features

2012

- Communications Perfect/Damaged/Destroyed
- Information accurate or inaccurate





# Scenarios (27 cases)

- 1. Baseline Normal operations no attacks
- 2. DNS/Denial of Service
  - a. Attack reduces DNS availability by 30%
  - b. Attack can be against Regional AOC/All AOCs
  - c. Attack can be against TBMCS, GCCS, C2PC, JADOCS or all
  - d. Attack can be against limited combos (TG, GC, CJ, TGCJ)

### 3. Integrity Attack


eb 2012

- a. Attack injects 'bad' JPG knowledge to key IT systems, 2-5 bits per interaction, 2 interactions per turn
- b. Attack can be against Regional AOC/All AOCs
- c. Attack can be against TBMCS, GCCS, C2PC, JADOCS
- d. Attack can be against limited combos (TG, GC, CJ, TGCJ)

4. DNS and Integrity paired in each combination

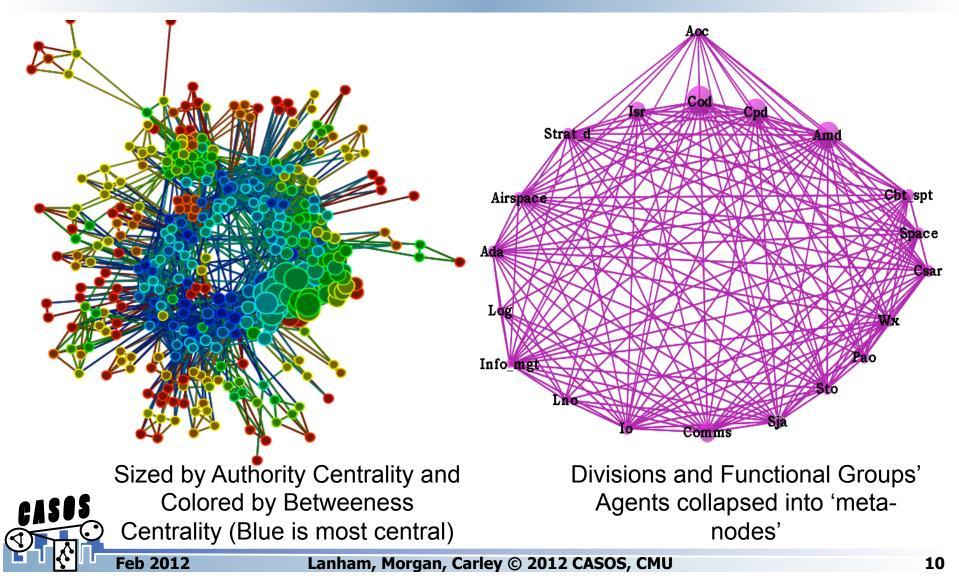


# **Model Development - AOCS**





# People to People Network Structure for 'Regional AOC'





# **IT Systems**

- 468 IT systems in the simulation
  - 117 per AOC
  - Distinct named systems identified in doctrinal references
  - Modeled as "agents" capable of receiving, sending and storing information
  - All are modeled as push agents
- 58 IT resources, not explicitly discussed in doctrine
  - E.g., SIPR, NIPR, JWICS, and VoIP terminal and phone links
  - These systems don't 'store' knowledge in the sim, but provide mechanisms for agents to communicate with when they are not communicating face-to-face
  - These are modeled as communication modes each of which operates at a particular level of classification, and can be separately attacked

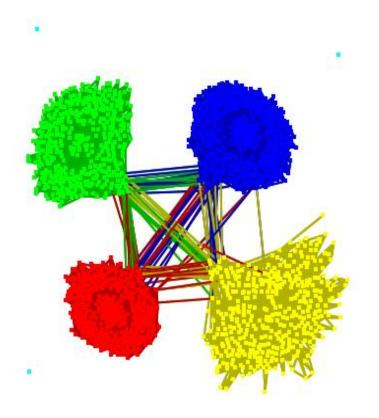


Feb 2012



# Inter-AOC Communication

- Each division head can send and receive messages from his or her counterpart other AOCs
  - Strategy, Combat Plans, Combat Ops, ISR, Air Mobility
- There are IT to IT direct links between AOCs
  - These are through SIPR, NIPR, VoIP and JWICS
  - In addition there are system to system links
    - E.g. TBMCS in different AOCs connect through SWIC
    - Similarly for GCCS,C2PC & JADOCS



AOC

B

AOC

Α





# **Types of Cyber Effects**

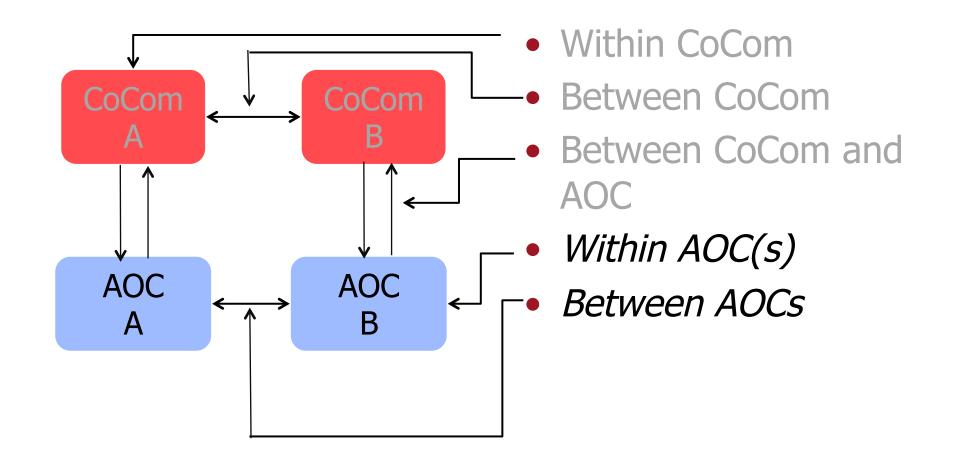
- 5 Pillars of Information Assurance as 'buckets' for cyber effects
  - Confidentiality
  - Integrity
  - Availability
  - Authentication
  - Non-Repudiation

- Target
  - Breadth
    - One AOC
    - All AOC
  - Location
    - Within AOC
    - Between AOC
    - COCOM to AOC





# **Where Can Cyber Attacks Manifest**







# **Assessing Resilience**

- Many ways to assess resiliency
  - Percentage change below some threshold(s) from baseline for one or more metrics of interest
  - Degree of degradation in number of personnel or divisions that have minimum knowledge to operate compared to operational levels when there was no cyber attack
- Illustrative specific measures are:
  - Task & Resource Congruence
  - Fragmentation through loss of agent(s)
  - Communication speed degradation
  - Diffusion degradation
  - Performance degradation
  - Number of people with minimum ability to operate
  - Ability to complete planning





# Assessment via ORA (1 of 2)

#### • Key Take Aways:

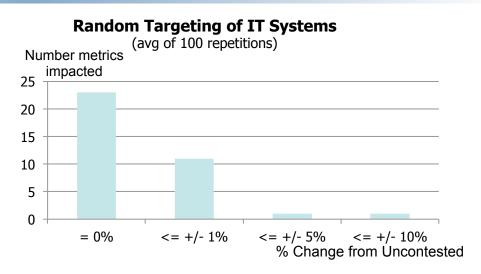
- An AOC, as described in doctrinal sources, is very resilient
- Integrated AOCs are more resilient
- Its harder to trigger cascading effects than intuition might suggest
- IT personnel may think the system is less resilient than it is
- Integration within and across commands via additional communications mechanisms, social links, shared knowledge and resources counter-act specific loss of IT systems
- Additional resiliency can be achieved by
  - Increased social networking
  - Training selected personnel to handle increased communication when under attack
- Key Results
  - Not highly reliant on top four IT systems
  - Not highly reliant on top leader
  - Combinations of system losses, even when not crossing 5% thresholds, were generally positive non-linear
  - For AOC as a whole it takes large combination attacks to cross 5% threshold
  - For IT-system ecosystem, most attacks resulted in over 10% degradation

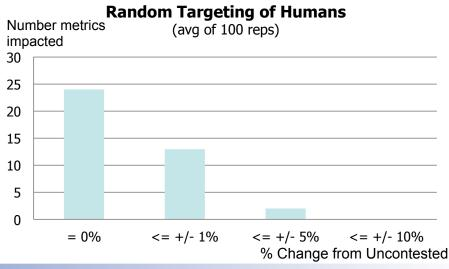




# Assessment via ORA (2 of 2)

- Immediate Impact reports for loss of single and combinations of key IT systems & humans
  - Random targeting of IT or Humans – little impact
    - <= 4 IT systems across hundreds of runs
  - Why:
    - Distribution of links between ITsystems and Agents appears exponential
    - Therefore: high probability that random attack does not hit key systems
  - AOC's resilient to random attacks
  - AOC's more impacted by targeted attacks







Lanham, Morgan, Carley © 2012 CASOS, CMU



### Effects of Targeting TBMCS: Based on Doctrinal Model of AOC (1 of 4)

Network Level Measures (for IT Systems only)							
Name	Unconteste	Contested	% Change				
	d						
Performance As	0.045	0.028	-38.77%				
Accuracy							
Clustering coefficient	0.275	0.250	-9.10%				
Characteristic Path	2.956	3.415	+15.53%				
Length							
Social Density	0.021	0.018	-12.63%				
Communication	-0.490	-0.556	+13.53%				
Congruence							

- IT Systems only: 39% decrease in accuracy when TBMCS targeted
- Human-IT system: <5% decrease in accuracy when TBMCS targeted
- AOC remains functional in face of TBMCS loss
- Resiliency is provided by "human power"

Chief of Combat Ops (cco) and Senior Operations Duty Officer (sodo) increase in criticality as "GO TO" people when TBMCS offline

	Betweenness Centrality (for AOC)						
	Name	Rank	Value	Rank	Value	%	
		Before	Before	After	After	Change	
y	air_mob_div	2	0.088	2	0.093	6.36%	
	tbmcs	1	0.088	E	Entity removed		
_	gccs	5	0.029	3	0.052	+77.72%	
e	strategy_div	7	0.041	7	0.043	5.82%	
	c2pc	8	0.034	6	0.045	32.23%	
	0_0_0	9	0.029	8	0.034	17.27%	
	sodo	10	0.026	10	0.027	6.93%	

Lanham, Morgan, Carley © 2012 CASOS, CMU

	C2P
Feb	2012

C2PC and GCCS will become next
critical IT systems

Name	Rank Before	Value Before	Rank Value After After		% Change	
tbmcs	1	0.088	Entity removed			
c2pc	2	0.069	1	0.103	+48.87%	
gccs	5	0.029	3	0.052	+77.72%	

Retweenness Centrality (for IT Systems only)



# Effects of Targeting Top 4 IT Systems (2 of 4)

Network Level Measures (for IT Systems only)						
Name	Unconteste d	Contested	% Change			
Performance As Accuracy	0.043	0.025	-42.08%			
Diffusion	0.225	0.130	-42.01%			
Clustering Coefficient	0.261	0.173	-33.71%			
Characteristic Path Length	2.853	4.380	+53.48%			
Social Density	0.020	0.012	-38.30%			
Communication Congruence	-0.465	-0.547	+17.63%			
Average Communication Speed	0.350	0.228	-34.85%			
Fragmentation	0.773	0.867	+13.22%			
Overall Fragmentation	0.004	0.007	+75.22%			

- AOC as a whole takes a performance hit apx 5%
- Resiliency provided by human communication – which suffers less than 5% drop in communication speed despite fragmentation

- For the IT System ecosystem:
- Strategic Targeting of 4 high degree IT systems critically degrades ability to support the missions
- System fragments and 35% drop in communication speed

Network Level Measures (for entire AOC)						
Name	Uncontested	Contested	%			
			Change			
Performance						
As Accuracy	0.299	0.283	-5.44%			
Diffusion	0.62	0.571	-8.03%			
Clustering						
Coefficient	0.377	0.349	-7.42%			
Social Density	0.013	0.012	-6.30%			
Number of						
Isolated Agents	85	97	14.12%			
Fragmentation	0.377	0.427	13.22%			
Overall						
Fragmentation	0.004	0.007	75.22%			





# Effects of Targeting Top 4 IT Systems (3 of 4)

- Resiliency can be enhanced by:
  - AOCs rehearsing fail-over to these systems
  - Training SODO in how to respond when in contested environment
  - Providing SODO with backup
- Simultaneous attacks on TBMCS, C2PC, COP and GCCS results in a shift to:
  - the Intel/JWICS network
  - the portable flight planning system in the face

Centrality (total degree centrality) (for IT Systems only)							
Rank Befor	Value Befor	Rank Value After After		% Change			
е	е						
5	0.111	1	0.093	-16.43%			
6	0.097	2	0.071	-26.53%			
7	0.083	3	0.057	-31.43%			
8	0.083	6	0.057	-31.43%			
9	0.076	4	0.057	-25.19%			
10	0.063	7	0.050	-20.00%			
	Rank Befor e 5 6 7 7 8 9	Rank Value   Befor Befor   e e   5 0.111   6 0.097   7 0.083   8 0.083   9 0.076	Rank Value Rank   Befor Befor Befor After   e e e e e   5 0.111 1 1   6 0.097 2 2   7 0.083 3 3   8 0.083 6 9 0.076 4	Rank Befor Value Befor Rank After Value After   5 0.111 1 0.093   6 0.097 2 0.071   7 0.083 3 0.057   8 0.083 6 0.057   9 0.076 4 0.057			

	Betweenness Centrality (for AOC)						
Name	Rank Befor	Value Befor	Rank After	Value After	Value Change(%)		
	e	e			(0.000)		
<u> </u>	9	0.029	9	0.024	-16.62%		
sodo	10	0.026	8	0.031	20.53%		
	Betwee	nness Ce	entrality (for	r IT Systems	Only)		
Name	Rank	Value	Rank	Value	Value		
	Befor	Befor	After	After	Change(%)		
	е	е					
tacs	3	0.037	6	0.028	-24.50%		
adsi	4	0.030	10	0.019	-34.25%		
stars	6	0.019	11	0.015	-23.19%		
pfps	8	0.018	4	0.030	+68.03%		
i w s	9	0.017	5	0.028	+65.84%		
jwics	10	0.016	1	0.071	+331.99%		

### **Carnegie Mellon Effects of Targeting CJFACC & CCO** (4 of 4)

Network Level Measures					
Name	Unconteste d	Contested	% Change		
Performance As Accuracy	0.299	0.264	-11.72%		
Clustering Coefficient	0.377	0.342	-9.25%		
Social Density	0.013	0.012	-8.57%		
Number of Isolated Agents	86.000	94.000	+9.30%		
Fragmentation	0.381	0.408	+7.29%		

- Without CJFACC & CCO
  - all divisions are more critical
  - SODO rises the most in criticality
- Resiliency can be supported by training SODO to handle this shift in responsibility

- AOC remains functional in face of a key leader loss ( < 5% drop in performance and communication)
- AOC suffers 12% drop in performance when both CJFAC & CCO are impacted

Betweenness Centrality							
Name	Rank Before	Value Before	Rank After	Value After	% Change		
air_mob_div	2	0.087	1	0.098	+11.64%		
tbmcs	3	0.067	4	0.066	-0.83%		
isrd	4	0.058	2	0.071	+21.77%		
cbt_ops_div	5	0.049	3	0.067	+36.07%		
c_p_d	6	0.045	5	0.054	+19.34%		
strategy_div	7	0.041	6	0.054	+32.55%		
c2pc	8	0.034	8	0.034	+0.23%		
sodo	10	0.026	7	0.036	+41.06%		





# **Information Diffusion Simulation**

- Construct An agent-based simulation developed at CMU
- Validated model of agent interaction
  - In use for projects with US DoD
  - In use for projects with US IRS
  - Validated against classic social network models as well as organizational behavioral models for binary classification tasks





# **Planning Phases**

- General Mission Planning Phases
  - Mission analysis identify constraints
  - COA analysis run through war-gaming
  - COA selection operationalize
- At AOC difference in activity within and across the phases can be operationalized in terms of which actors are active
  - FOCUS: AOC planning process that occurs in all three phases is modeled:
    - Joint planning group JPG
    - JPG starts off with all Operations Order (OPORD) knowledge
    - JPG operates in a cycle of plan-brief-plan-brief
      - Operationalized as periodic changes in who JPG members talk to as they brief other members of the AOC about the OPORD





# **Model Development - AOCs**

- All AOCs are currently modeled as structurally identical
  - This is easily modifiable based on data (same people and IT)
- AOCs are modeled:
  - As a network of people and IT systems
  - People have tasks to do
  - Knowledge flows between people, between people and IT systems, and between IT systems
  - Has five divisions each with a head person and a sub-head
    - Strategy, Combat Plans, Combat Ops, ISR, and Air Mobility
  - Has a JPG with 5 members
    - 2 from ISR and 2 from Combat Plans and a lawyer (functional group)
    - JPG has specialized knowledge the OPORD
  - Has 15 functional areas each with a head person & supporting personnel
  - Divisions and functional areas cross each other



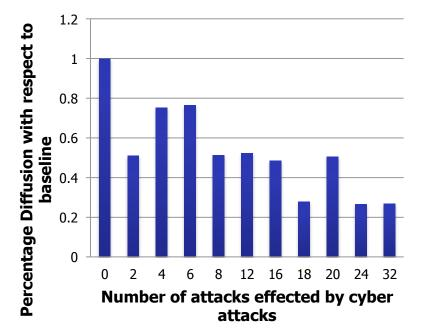
eh 2012



# **Integrated System is Resilient to a few attack or attacks on only a regional AOC**

More attacks the less resilient Degradation is nonlinear

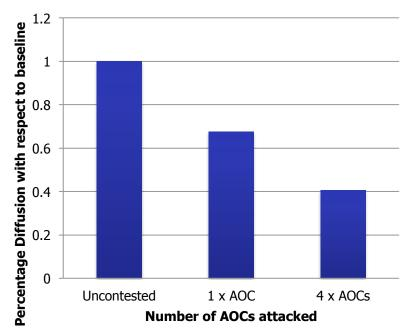
#### Average diffusion with respect to baseline



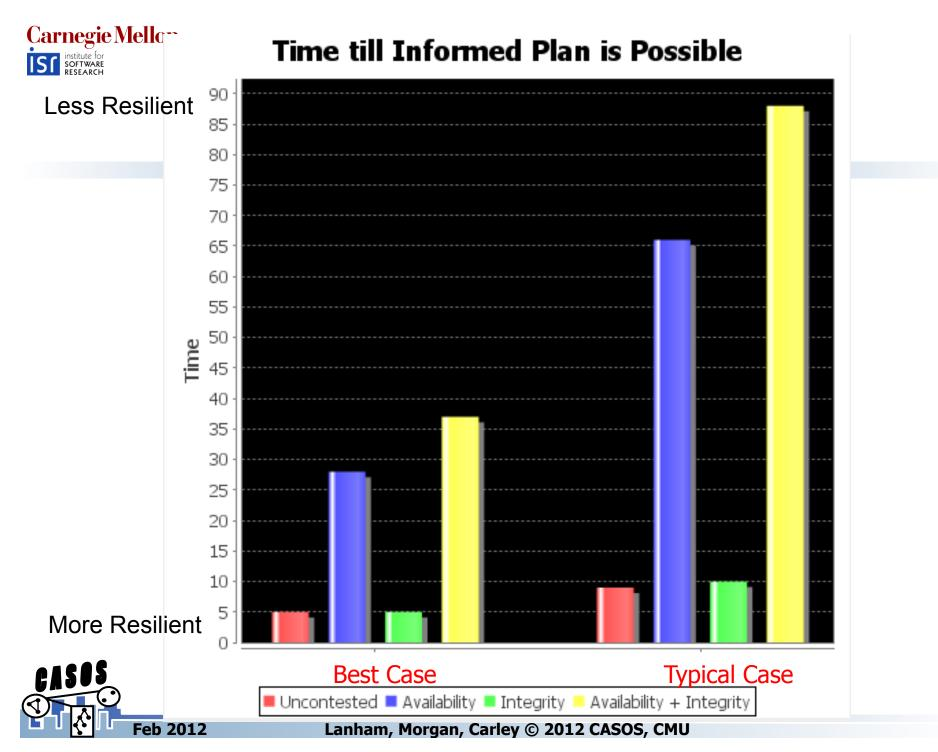
Feb 2012

More AOCs attacked the less resilient Degradation is nonlinear

#### Average diffusion x Number of AOCs Attacked

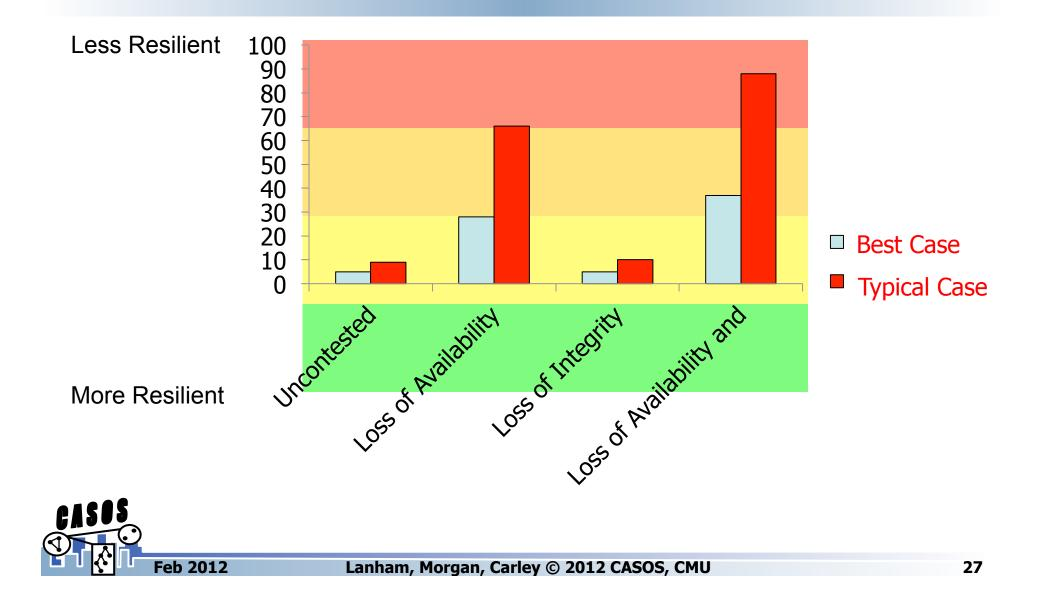


Lanham, Morgan, Carley © 2012 CASOS, CMU

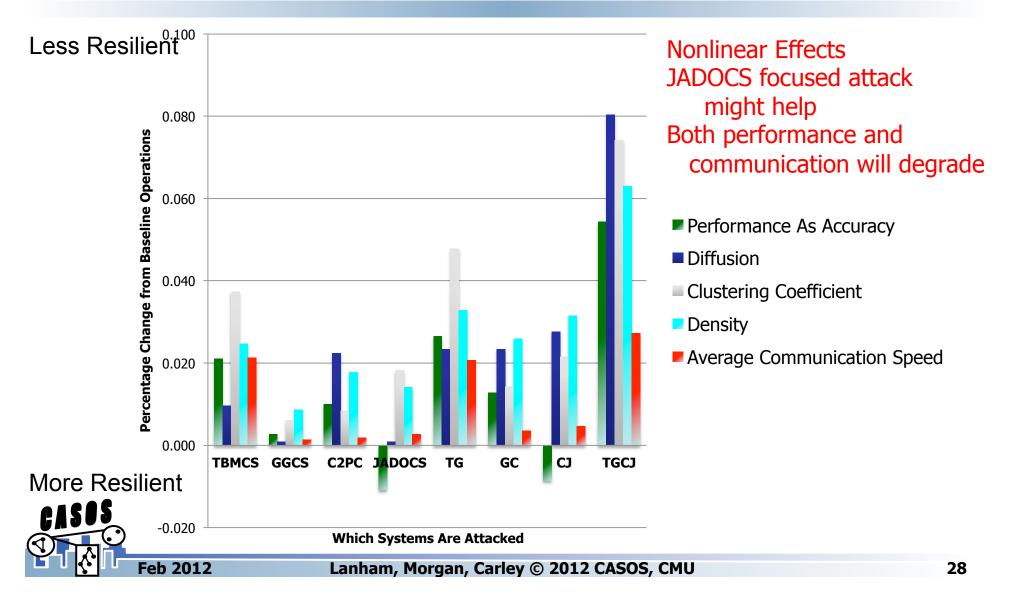




# **Resiliency – Time to Plan**



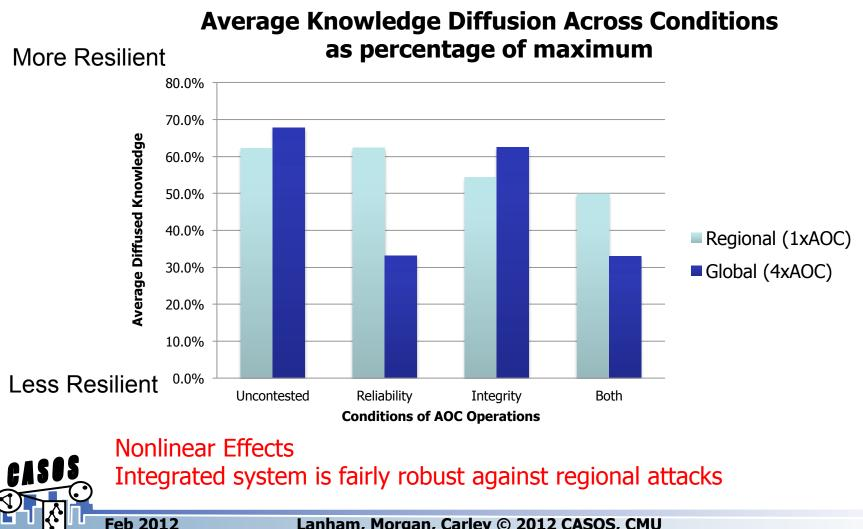
### Carnegie Mellon Resiliency as the breadth of the attack (more systems) are impacted





# **Diffusion Resiliency**

#### Getting the right information to the right people in time

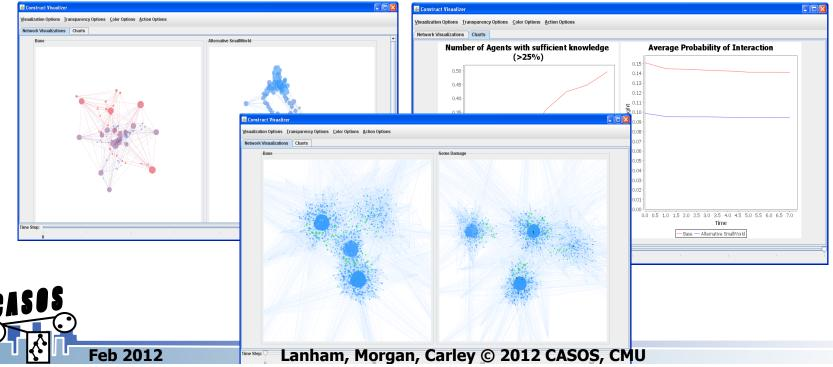


Lanham, Morgan, Carley © 2012 CASOS, CMU



# **Viewing Model in Operation**

- Visualizations of information diffusion is available (talk with me during the conference)
- The color of the nodes will change based on whether they are compromised or not
- Dynamic bar graphs for resiliency measure
- Dynamic line graphs for knowledge acquisition resiliency





# **Future Work**

- Identify key differences between AOCs and implement
- Adjust for cyber attacks that impact flow from COCOMs and/ or other external organizations (other "lines of authority")
- Take into account shift work
  - Run the following three scenarios in addition to the attacks these are remediation strategies
  - "Day/Mid/Swing" and "Day/Night Cycles"
    - Doctrine documents to define agent structure. Agents are separated into shifts are not always available to each other.
  - "All Hands on Deck"
    - Doctrine documents define agent structure. Agents interact with all available agents at all times. Shifts no longer separate agents.
  - "Preventative Measures"
    - Hypothetical "ideal" structure for rapidly transmitting information. Agents are separated into 3 shifts and are not always available.





# **Future Work**

- Operation Model
  - Phasing of different tasks
  - Task based interaction
  - Better differentiation of IT as mediator for communications
    - synchronous (e.g., phone, chat) and asynchronous (e.g., email, web page(s), database(s))
    - Mediator as perfect/imperfect/dysfunctional communications aid
- Planning and execution modeled
  - Impact differential based on phase of operation to be examined
- Impact differential based on severity of attack to be examined
- Alternate measures of resiliency





# **Points of Contact**

Lieutenant Colonel Michael J. Lanham Wean 5117 Carnegie Mellon University 5000 Forbes Ave. Pittsburgh, PA 15213 USA Tel: 412-268-4681 <u>mlanham@cs.cmu.edu</u> Michael.lanham@us.army.mil Prof. Kathleen M. Carley Wean 5130 Tel: 412-268-6016 Fax: 412-268-1744 kathleen.carley@CS.CMU.EDU

Geoffrey P. Morgan Wean 5117 Tel: 412-268-4681 gmorgan@cs.cmu.edu

